
First Class Suggested Work 4th June

Gaeilge

This week we are continuing on with new material from our Bua na Cainte book. Keep playing games that you are used to such as eye spy, bingo, hangman, matching the word to the picture, writing your news and so on. All of these can be played using Irish words! The pages from your book will help you. Also, complete the worksheet below or in your workbook if you have it at home.



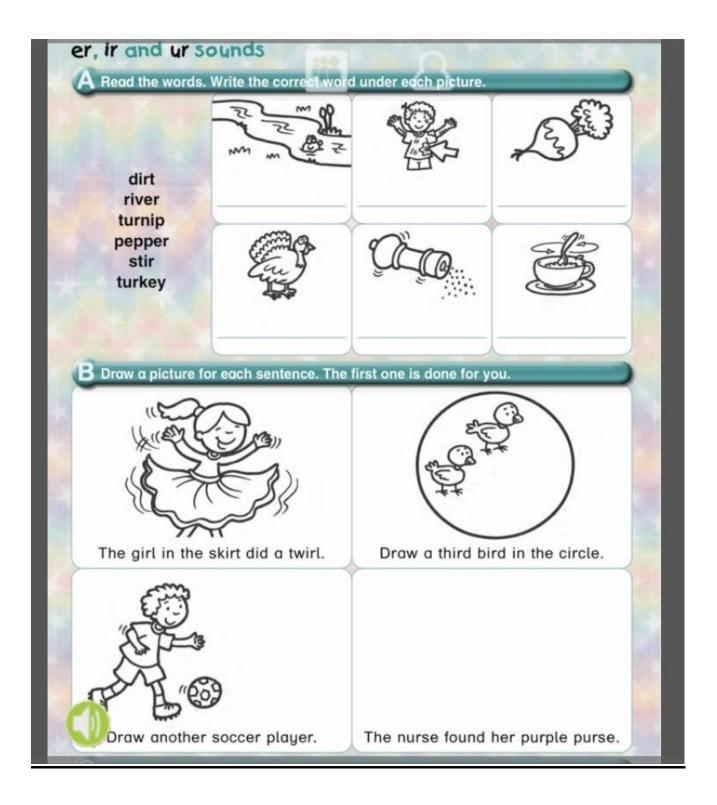
English

This week your child should read "Ella the Writer", pages 73-85, from "Fun at the Circus". Complete the following worksheet after reading the story or complete it in your skills book if you have it. Ask your child did they enjoy this story? Why? What did you like or dislike about this story? The boys can make connections between the story and their own lives.

Activity: Take the next two bold words from the story "sleepover" and "envelope" and put them into sentences.

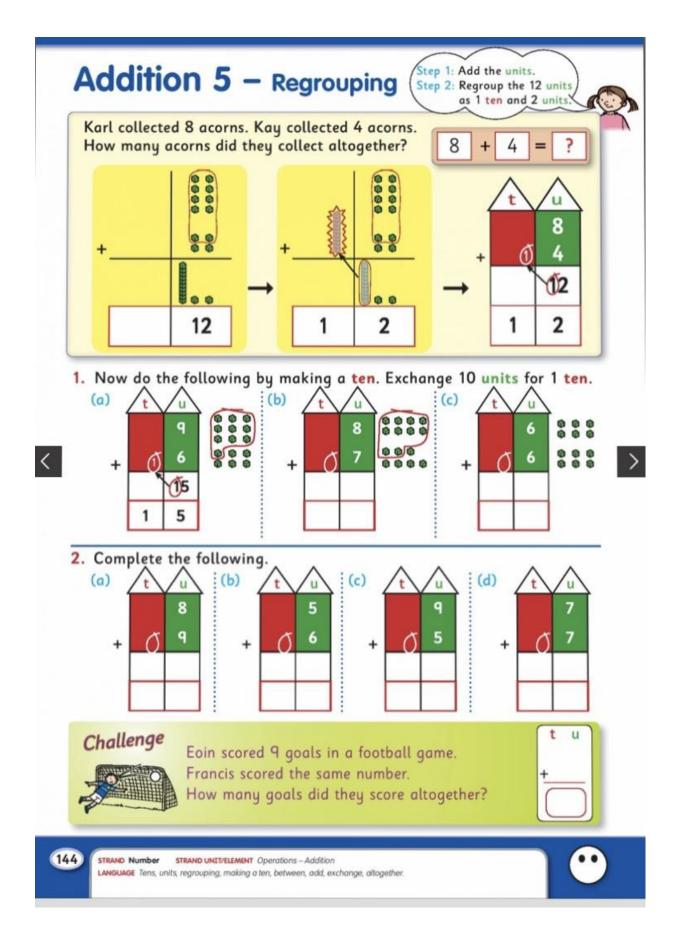
We are also continuing with the Just Phonics book. Complete the worksheet below or in your book if you have it at home.

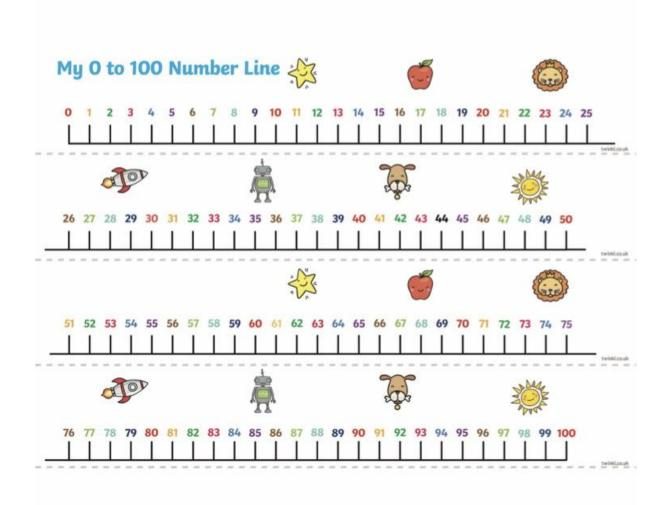




Maths

Where required for maths work this week allow your child to use the hundred square or the number line 0-100. These can be found in this document or on our class blogs. Complete the worksheets below or complete it in your book.





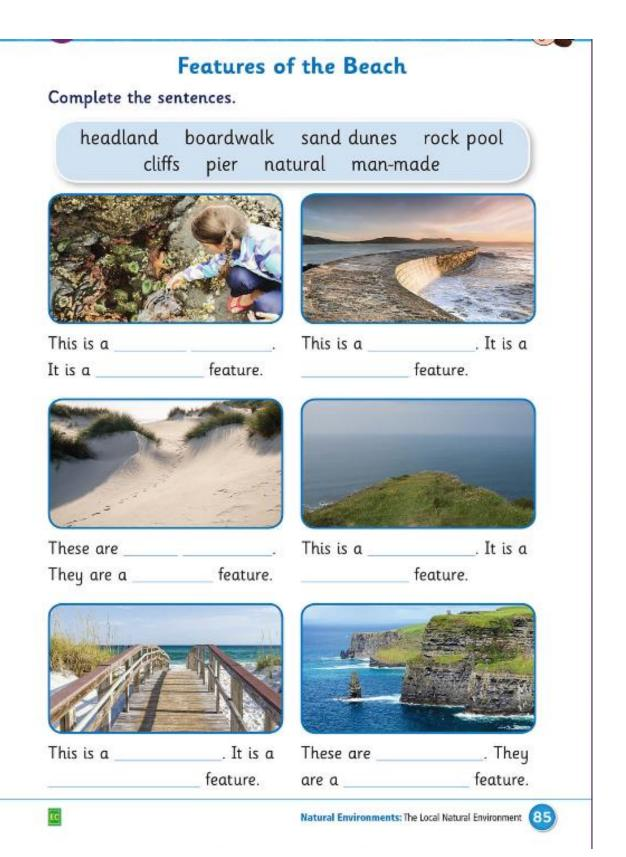
100 Square									
1	2	3	4	5	6	7	8	9	10
11	12	13	14	15	16	17	18	19	20
21	22	23	24	25	26	27	28	29	30
31	32	33	34	35	36	37	38	39	40
41	42	43	44	45	46	47	48	49	50
51	52	53	54	55	56	57	58	59	60
61	62	63	64	65	66	67	68	69	70
71	72	73	74	75	76	77	78	79	80
81	82	83	84	85	86	87	88	89	90
91	92	93	94	95	96	97	98	99	100



SESE – Science/History/Geography

Read the pages and complete the worksheet below. Also, continue working on any project work that you might have started. Forward on any pictures to <u>firstclassdonacarney@gmail.com</u>





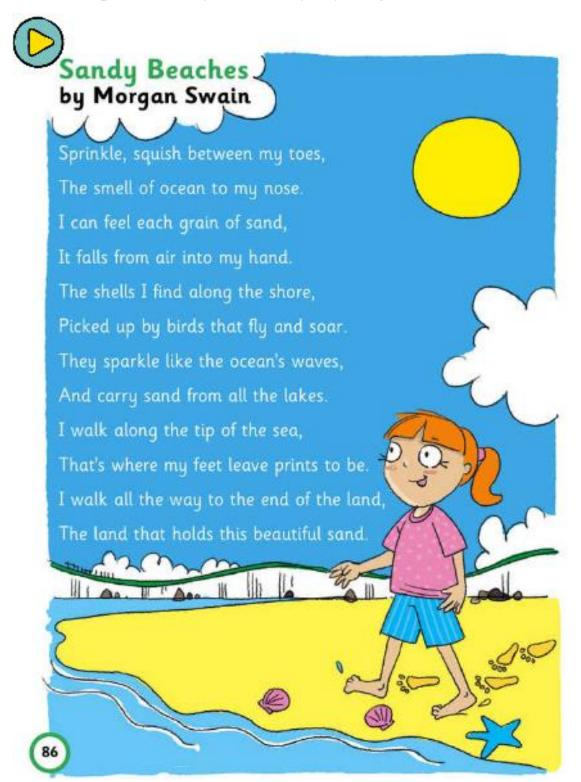
<u>Art</u>

Draw a picture of what you think the sunset on the beach looks like. Have you seen it before? What colours do you think of? How does it look? See the pictures below. If you want to show us the great artwork that you have made, please send them to <u>firstclassdonacarney@gmail.com</u> We would love to see them!



Music

Read the poem Sandy Beaches by Morgan Swain. Create your own sounds and movements as you read the poem. What do you notice about this poem? Can you find any rhyming words?



Extra Activities

Lego challenge: Make something you can find on the beach.

Active challenge: Do something that you enjoy for 15-30 minutes. This could be skipping, running, walking, football, basketball or any activity you enjoy!

Mindfulness activity: Cosmic Yoga – Youtube (Juniors to 2nd)

Answer Sheet

Gaeilge:

- 1. a haon
- 2. a dó
- 3. a trí
- 4. a ceathair
- 5. a cúig
- 6. a sé
- 7. a séacht
- 8. a hocht
- 9. a naoi
- 10. a deich

English:

Skills book:

A1. Ella had t-shirts and shorts on her checklist.

2. Nana Mooney had gone to visit some of her friends in London.

3. Ella liked the sound of the waves and the sand between her toes.

B1. I think the most important item on Ella's checklist is..... because....

2. I think that Evan can make or cause trouble when he is inside for too long.

3. They could put ice-cream and a jellyfish on the beach scavenger hunt.

C.

Just Phonics:

A. River, dirt, turnip, turkey, pepper, stir B. .

Maths:

1A) 15 (1 ten 5 units)

B) 15 (1 ten 5 units)

C) 12 (1 ten 2 units)

2A) 17 (1 ten 7 units)

B) 11 (1 ten 1 unit)

C) 14 (1 ten 4 units)

D) 14 (1 ten 4 units)

Challenge: 9 + 9 = 18 (1 ten 8 units)

SESE:

- 1. This is a rock pool. It is a natural feature.
- 2. This is a pier. It is a man-made feature.
- 3. These are sand dunes. They are a natural feature.
- 4. This is a headland. It is a natural feature.
- 5. This is a boardwalk. It is a man-made feature.
- 6. These are cliffs. They are a natural feature.